

Preparation of Selective Hazardous Metal Ion Adsorbents from Acrylic Monomer Grafted PET Films

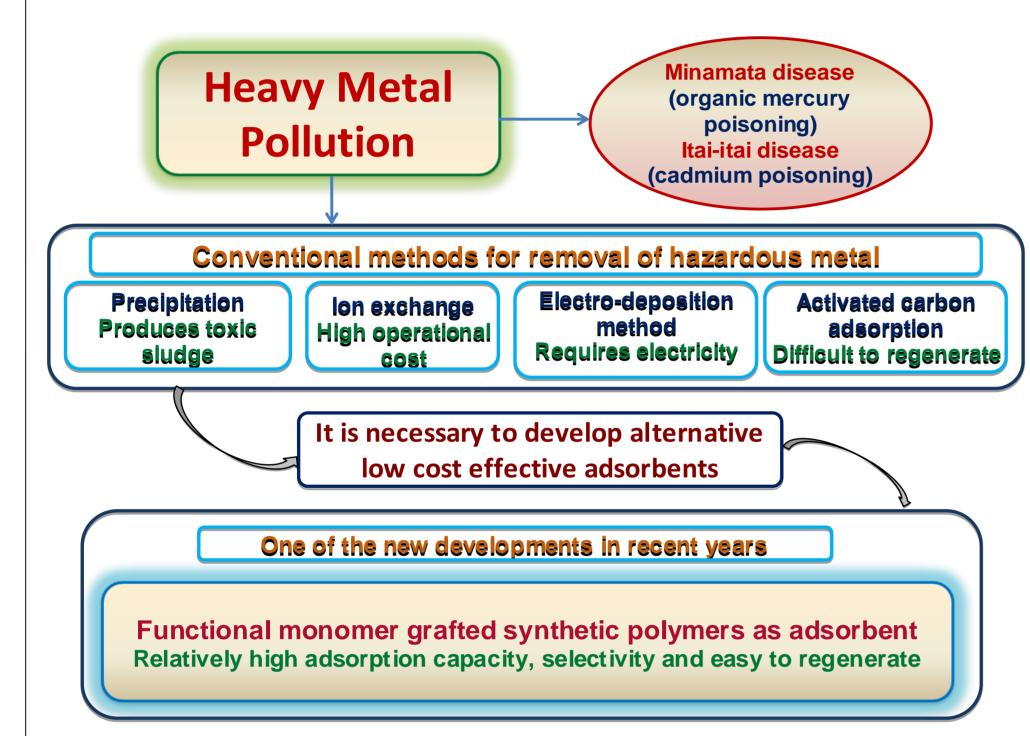
Nazia Rahman¹*, N. C. Dafader¹, Salma Sultana¹, M. F. Alam¹, Kazuhiro Hara² ¹Nuclear and Radiation Chemistry Division, Institute of Nuclear Science and Technology, Atomic Energy Research Establishment, Savar, Dhaka-1349, Bangladesh ²Department of Applied Quantum Physics and Nuclear Engineering, Kyushu University 744 Moto-oka, Nishi-ku, Fukuoka 8189-0395, Japan *E-mail: <u>naziabaec@gmail.com</u> **Poster No: PA2-43**

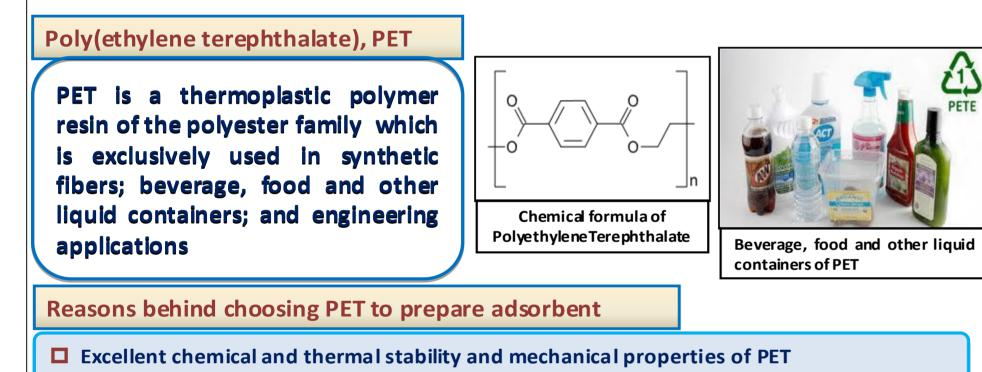
International Conference on Applications of Radiation Science and Technology (ICARST 2017) 24 to 28 April 2017, Vienna, Austria

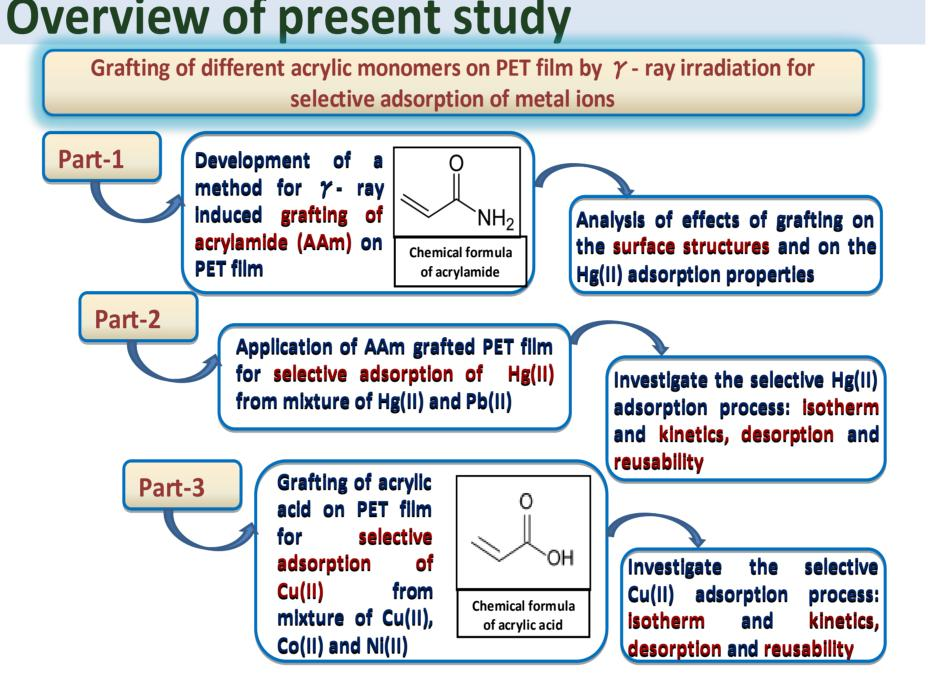


Part-2 : Summary

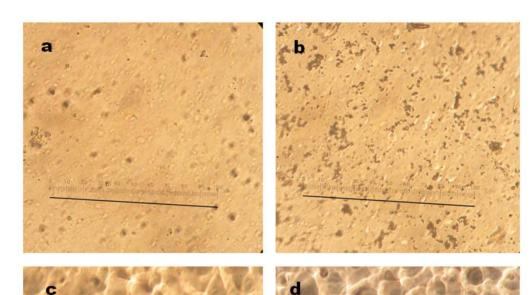








Part-1: The effect of hot DMSO treatment on γ -ray induced grafting of acrylamide onto PET film



◆ A new method for the γ -ray induced grafting of acrylamide (AAm) films PET onto DMSO through

- The newly developed hydrolyzed AAm-grafted PET films were found to show high adsorptionselectivity for Hg(II) (~ 24 mg/g) over Pb(II) (~ 5 mg/g) from their mixture solution (initial metal concentrations of 100 mg/L and pH 4.5.
- The adsorbent can be regenerated and re-usued for selective Hg(II) adsorption.

Part-3: Selective Cu(II) adsorption from aqueous solutions including Cu(II), Co(II) and Ni(II) by modified acrylic acid grafted PET film

• Grafting of AAc acid onto PET films was carried out by gamma irradiation and grafted film were modified by KOH treatment.

• The modified film was used to study adsorption of Cu(II), Co(II) and Ni(II) ions from aqueous solutions.




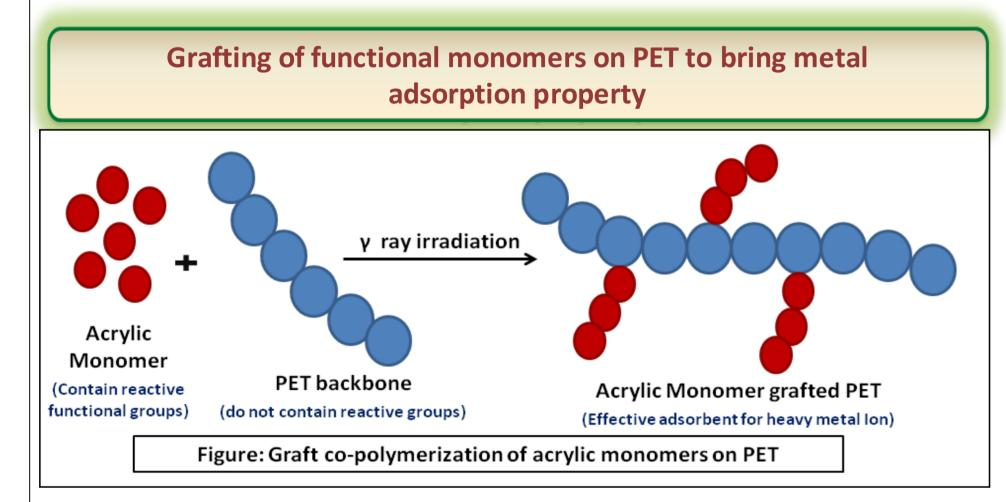
Figure: (a) AAc grafted PET (b) AAc grafted PET after modification by KOH treatment (c) Modified AAc grafted PET film after Cu(II) loading (d) Modified AAc grafted PET film after Co(II) loading (c) Modified AAc grafted PET film after Ni(II) loading.

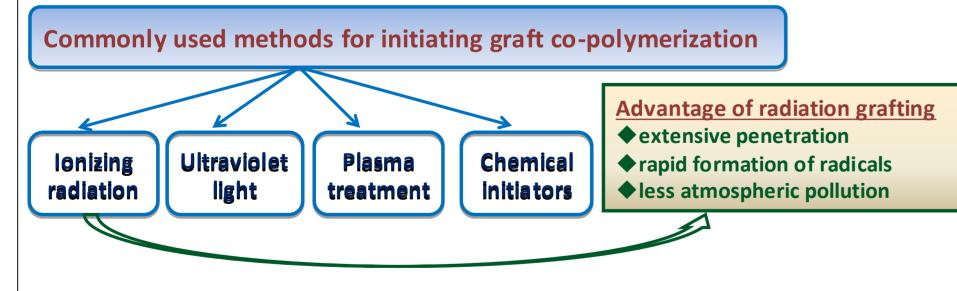
Table : Metal ion adsorption capacity of AAc grafted PET, modified AAc grafted PET compared with some other adsorbents (From single metal solution).				
Adsorbent	Cu ²⁺ adsorption capacity (mg/g)	Co ²⁺ adsorption capacity (mg/g)	Ni ²⁺ adsorption capacity (mg/g)	
Pristine PET film [present study]	0 ª	0 ª	0 ª	
AAc graft PET film [present study]	10.0 ª	7.0 ª	8.0 ª	
	\frown	\frown	\frown	

Desirable properties can be imparted to PET by grafting with functional monomers

D Future prospect of recycling of waste PET materials in heavy metal removal







Selective metal adsorption: Recovery of a specific metal ion from




Figure : Optical micrograph of (a) pristine PET film (b) DMSO treated (at 140 °C) wet film (c) AAm-soaked wet film (d) AAm-grafted-PET film [The black line inside each figure represent 100 micrometer].

Much higher graft yield was achieved than previous studies

Table: A comparison of graft yield and/or graft density derived in the present study (γ -ray) with the results obtained using other methods.				
Grafting method	Graft yield (%)	Graft density		
		$(\mu g/cm^2)$		
UV radiation [Coşkun et al., 2006]	0.3 <i>a</i>	-		
UV radiation [Băg et al., 2000]	-	10 <i>a</i>		
CO ₂ laser [Bozkaya et al., 2012]	-	359 <i>a</i>		
SI-ATRP [Coşkun et al., 2006]	1.37 <i>a</i>	-		
SI-ATRP [Zhang et al., 2010]	2.52 ^a	-		
γ-ray irradiation [present study]	15.5 (± 0.5)	(1125 (± 25)		

^{*a*} the values are described as they appear in the references

<u>Part-2</u> : Selective Hg(II) adsorption from aqueous solutions of Hg(II) and Pb(II) by hydrolyzed acrylamide-grafted PET films

pretreatment	wa
developed.	

67.0 ª (85.0 ª 100.0 ^a Modified AAc graft PET film [present study] Itaconic acid/acrylamide graft PET 7.73^b 14.81 ^b 13.79^b fiber [Çoşkun et al., 2006- React. Funct. Polym] Methacrylic acid/acrylamide graft 31.25 ^b 27.17^b 43.48 ^b PET fiber [Çoşkun et al., 2006-Sep. Purif. Technol] >80 ^b Cross-linked and non cross-linked chitosan [Schmuhl et al., 2001]

a: experimental value, b: calculated from the Langmuir model

Part-3: Summary

- The prepared AAc grafted film showed high selectivity towards Cu(II) (~55 mg/g) over other heavy metals (~ 7.8 mg/g for Co(II) and ~ 9.0 mg/g for Ni(II)) from their solution (initial metal concentrations 2000 mg/L and pH 4.
- The film can be used repeatedly for selective Cu(II) sorption.

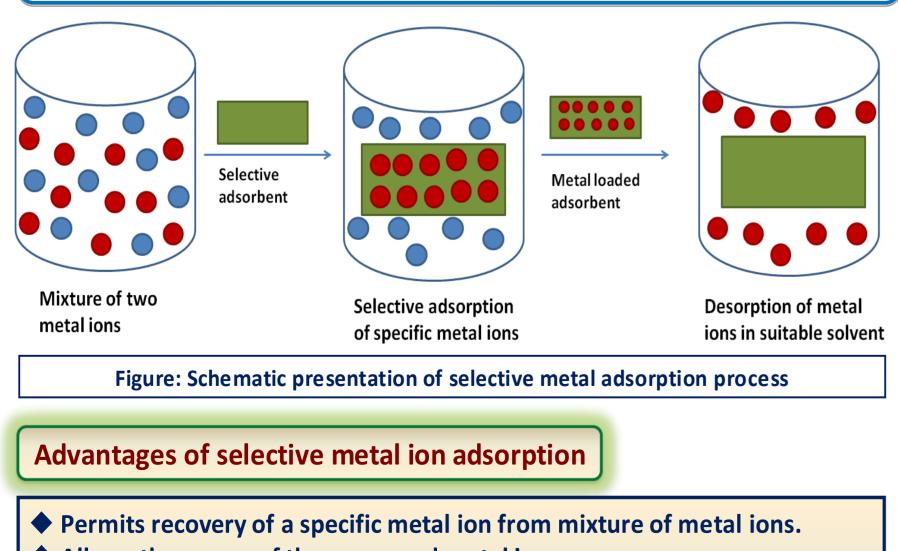
Conclusive remarks of present study

Thus present study shows

• The preparation of new selective adsorbents through γ - ray induced grafting of functional monomers on PET film.

 Adsorption of specific metal ions selectively and effectively from binary and ternary metal

mixture of metal ions



- Allows the re-use of the recovered metal ion.
- Reduces risk of secondary pollution by the recovered metal ions.

• AAm grafted PET films were hydrolyzed by KOH treatment and the hydrolyzed film was used to study adsorption of Hg(II) and Pb(II) ions from aqueous solutions.

Table: Hg(II) and Pb(II) adsorption capacity of AAm-grafted PET and hydrolyzed AAm-grafted **PET compared with those of other adsorbents (from single metal solutions)**

Adsorbent	Hg(II) adsorption capacity (mg/g)	Pb(II) adsorption capacity (mg/g)
Pristine PET film [present study]	0 a	0 a
AAm-grafted PET film [present study]	15.0 ª	1.3 ª
Hydrolyzed AAm-grafted PET film [present study]	70.0 ª	8.0ª
4-Vinyl pyridine/2-hydroxyethylmethacrylate- grafted PET fiber [Temoçin et al., Water Air Soil Pollut. 2010]	15.72 ^b	1.21 ^b
Activated carbon obtained from palm oil by products [Wahi et al., World Appl. Sci. J. 2009,]	52.67 ^b	48.96 ^b
Modified starch-based adsorbent [Huang et al., J. Hazard. Mater. 2011]	131.2 ^b	123.2 ^b
Poly(HEMA/chitosan) membranes [Bayramoglu et al., J. Appl. Polym. Sci. 2007]	39.5 °	37.0 ª


a: experimental value, *b*: calculated from the Langmuir model

solutions.


Some other ongoing research work

(1) Amidoxime adsorbent has prepared by radiation induced grafting of acrylonitrile on polyethylene film. The prepared adsorbent is very effective for Cr(VI) removal, The highest adsorption capacity obtained was 200 mg/g of adsorbent.

(2)Iminodiacetate group containing adsorbent (IDA) has prepared from GMA-g-PE non-woven fabric. The chromium adsorption of IDA adsorbent reached to 83.75 mg/g of adsorbent.



adsorbent Amidoxime before (a) after (b) Cr(VI) adsorption



Physical appearance of IDA adsorbent before (A) and after (B) copper adsorption