Table A1.	Allocation and utilization of regular budget resources in 2005
Table A2.	Extrabudgetary funds in support of the regular budget, 2005 (including the Nuclear Security Fund)
Table A3.	Technical cooperation disbursements by Agency programme and region in 2005
Table A4.	Status with regard to the conclusion of safeguard agreements, additional protocols and small quantities protocols (as of 31 December 2005)
Table A5.	Facilities under Agency safeguards or containing safeguarded material on 31 December 2005
Table A6.	Transport Safety Appraisal Service (TranSAS) missions in 2005
Table A7.	Peer review of radiation safety infrastructure missions in 2005
Table A8.	Safety Culture Enhancement Programme SCEP) missions in 2005
Table A9.	Operational Safety Review Team (OSART) missions in 2005
Table A10.	Peer Review of Operational Safety Performance Experience (PROSPER) missions in 2005
Table A11.	Integrated Safety Assessment of Research Reactors (INSARR) missions in 2005
Table A12.	Safety Review Service and expert missions in 2005
Table A13.	International Nuclear Security Advisory Service (INSServ) missions in 2005
Table A14.	International Physical Protection Advisory Service (IPPAS) missions in 2005
Table A15.	Border evaluation missions
Table A16.	Advisory missions in 2005 in response to illicit trafficking incidents
Table A17.	National strategy missions in 2005 for regaining control over radioactive sources
Table A18.	Missions under the 'Trilateral Initiative' involving the Agency, the Russian Federation and the USA in 2005
Table A19.	Number of States having significant nuclear activities at the end of 2002, 2003, 2004 and 2005
Table A20.	Approximate quantities of material subject to Agency safeguards at the end of 2005
Table A21.	Number of facilities under Agency safeguards or containing safeguarded material on 31 December 2005
Table A22.	Coordinated Research Projects initiated in 2005
Table A23.	Coordinated Research Projects completed in 2005
Table A24.	Training courses, seminars and workshops in 2005
Table A25.	Publications issued in 2005

**Note:** Tables A6–A25 are available on the attached CD-ROM.

Table A1. Allocation and Utilization of Regular Budget Resources in 2005

	2005	2005	Total ex	penditure	Phase II	Unused
	original budget	revised adjusted	Amount	% of adjusted	security enhancement	(overexpended) budget
Major Programme/Programme		budget <sup>a</sup>		budget		
	(at €0.9229)	(at €0.8017)		(0) ((0)		(0) (0) (5)
	(in \$)	(in \$)	(2)	(3)/(2)	(E)	(2) - (3) - (5)
	(1)	(2)	(3)	(4)	(5)	(6)
1. Nuclear Power, Fuel Cycle and Nuclear Scien		000 000	000 040	100 100/		( 040)
Overall Management, Coordination and     Common Activities	725 200	808 900	809 849	100.12%		( 949)
Common Activities A. Nuclear Power	5 283 000	5 871 600	5 867 166	99.92%		4 434
B. Nuclear Fuel Cycle and Materials Technologies	2 588 400	2 867 400	2 861 146	99.78%		6 254
C. Capacity Building and Nuclear Knowledge	7 759 500	8 641 600	8 643 836	100.03%		(2236)
Maintenance for Sustainable Energy Development						( = ===)
D. Nuclear Science	8 717 900	9 428 500	9 436 003	100.08%		(7503)
Sub-total — Major Programme 1	25 074 000	27 618 000	27 618 000	100.00%		` _
2. Nuclear Techniques for Development and Environment						
2. Overall Management, Coordination and	791 700	884 600	879 440	99.42%		5 160
Common Activities	10.000.000	10 100 100	40 504 504	400 700		(405.404)
E. Food and Agriculture	12 269 800	13 486 400	13 591 564	100.78%		(105 164)
F. Human Health G. Water Resources	8 186 000 3 324 600	8 919 100 3 682 900	8 848 279 3 571 541	99.21% 96.98%		70 821 111 359
H. Protection of the Marine and Terrestrial	3 984 200	4 458 400	4 488 377	100.67%		(29 977)
Environment	3 304 200	4 400 400	4 400 311	100.01 //		(23 311)
I. Physical and Chemical Applications	2 751 700	3 033 600	3 085 581	101.71%		(51 981)
Sub-total — Major Programme 2	31 308 000	34 465 000	34 464 782	100.00%		218
3. Nuclear Safety and Security						
3. Overall Management, Coordination and	985 400	1 090 000	1 095 488	100.50%		( 5 488)
Common Activities						
J. Safety of Nuclear Installations	8 704 200	9 701 800	9 478 033	97.69%		223 767
K. Radiation and Transport Safety	5 539 500	6 194 227 b		103.73%		( 231 118)
L. Management of Radioactive Waste	6 717 700	7 451 200	7 431 479	99.74%		19 721
M. Nuclear Security Sub-total — Major Programme 3	1 394 200 <b>23 341 000</b>	1 556 700 <b>25 993 927</b> h	1 563 582 <b>25 993 927</b>	100.44% <b>100.00%</b>		( 6 882)
4. Nuclear Verification	23 341 000	23 333 321	23 333 321	100.0070		
Overall Management, Coordination and	1 055 300	1 182 100	1 239 596	104.86%		(57 496)
Common Activities						
N. Safeguards	107 728 700	119 932 900	119 854 787	99.93%		78 113
O. Verification in Iraq Pursuant to UNSC						
Resolutions (Extrabudgetary Funding only)						
Sub-total – Major Programme 4	108 784 000	121 115 000	121 094 383	99.98%		20 617
5. Information Support Services	2 200 100	2 002 000	2 606 621	0/1 010/		107 270
P. Public Information and Communication Q. Information and Communications	3 390 100 7 736 900	3 803 900 8 775 500	3 606 621 8 586 725	94.81% 97.85%		197 279 188 775
Technology (ICT)	1 130 300	0 110 000	0 300 123	31.03/0		100 113
R. Library and Information Support	2 661 800	2 996 100	3 000 906	100.16%		(4806)
S. Conference, Translation and Publishing Services	5 594 200	6 303 500	6 684 748	106.05%		( 381 248)
Sub-total — Major Programme 5	19 383 000	21 879 000	21 879 000	100.00%		` <u>-</u>
6. Management of Technical Cooperation for Developme						
6. Overall Management, Coordination and	573 300	643 000	838 917	130.47%		( 195 917)
Common Activities	45	47.00	40 -0-			
T. Management of Technical Cooperation	15 755 700	17 685 073	16 707 763	94.47%		977 310
for Development	40 000 000	40 200 270	47 540 000	OF 740/		704 000
Sub-total — Major Programme 6	16 329 000	18 328 073	17 546 680	95.74%		781 393
7. Policy and General Management U. Executive Management, Policy-Making	14 174 100	15 756 500	15 031 121	95.40%		725 379
and Coordination	14 114 100	10 100 000	10 001 121	33.40/0		120 010
V. Administration and General Services	38 271 800	43 472 300	44 510 965	102.39%		(1 038 665)
(excluding V.5 — Security Enhancement Phase II)		000				, , , , , , , , , , , , , , , , , , , ,
W. Oversight Services and Performance	1 858 100	2 072 200	1 758 904	84.88%		313 296
Assessment						
Sub-total — Major Programme 7	54 304 000	61 301 000	61 300 990	100.00%		10
Subtotal – Agency Programmes	278 523 000	310 700 000 h		99.74%	7.0-4	802 238
a V.5. GC(49)/RES/4	070 500 000	7 718 000	346 859	4.49%	7 371 141	- 000 000
<b>TOTAL – Agency Programmes</b> 8. Reimbursable work for others	<b>278 523 000</b> 2 907 000	<b>318 418 000</b> 3 261 000	310 244 621 2 506 621	<b>97.43%</b>	7 371 141	<b>802 238</b>
8. Reimbursable work for others	2 907 000 281 430 000	321 679 000 h	2 596 621 312 841 242	79.63% <b>97.25%</b>	7 371 141	664 379 <b>1 466 617</b>
a Based on General Conference resolution GC(49)/RES/4, funding o						

<sup>&</sup>lt;sup>a</sup> Based on General Conference resolution GC(49)/RES/4, funding of the Agency's share of security enhancements was partly met by the use of salary provisions of all Major Programmes, partly by the use of the cash surplus for 2003, and partly by additional contributions from Member States.

<sup>b</sup> Based on the decision of the Board of Governors in document GOV/1999/15, an amount of \$29 927 was transferred to Major Programme 3 'Nuclear Safety and Security' to cover the cost of emergency

assistance provided to Chile. To recover this advance, year-end unencumbered balances in the Regular Budget Appropriation 6 "Management of Technical Cooperation for Development" were used.

Table A2. Extrabudgetary Funds in Support of the Regular Budget, 2005 (including the Nuclear Security Fund)

Major Programme / Programme	Extrabudgetary budget figures GC(47) /3	Unused balance as at 1 Jan. 2005	Resources Receipts <sup>a</sup> as at 31 Dec. 2005	Adjustments as at 31 Dec. 2005	as at 31 Dec. 2005 (2)+(3)+(4)	Total expenditures as at 31 Dec. 2005	Unused balance as at 31 Dec. 2005 (5) - (6)
	(1)	(2)	(3)	(4)	(5)	(6)	(7)
Nuclear Power, Fuel Cycle and Nuclear Scients.     Overall Management, Coordination and Common Activities	0	2 367	( 2 367)	0	0	0	0
A. Nuclear Power B. Nuclear Fuel Cycle and Materials	1 460 000 350 000	680 473 573 230	1 634 019 551 425		2 361 867 1 126 755		
Technologies C. Capacity Building and Nuclear Knowledge Maintenance for Sustainable Energy	45 000	177 219	330 300	3 488	511 007	316 266	194 741
Development D. Nuclear Science Sub-total — Major Programme 1	12 000 <b>1 867 000</b>	331 174 <b>1 764 463</b>	250 000 <b>2 763 377</b>		581 174 <b>4 580 803</b>	263 867 <b>2 307 585</b>	
2. Nuclear Techniques for Development and En			2100011	02 000	4 000 000	2 001 000	2 210 210
Overall Management, Coordination and Common Activities	0	112 061	104 741	0	216 802	199 157	17 645
E. Food and Agriculture (excl. FAO) FAO Total Programme E	835 000 2 834 000 3 669 000	39 899 95 553 135 452	18 536 2 041 490 2 060 026	2 910	58 435 2 139 953 2 198 388	2 031 339	108 614
F. Human Health G. Water Resources	540 000 0	308 316 0	237 000 0	4 026 0	549 342 0	276 094 0	273 248 0
H. Protection of the Marine and Terrestrial     Environment     Physical and Chemical Applications	922 000	518 181 5 500	816 299 39 985		1 335 508 45 485		
Sub-total — Major Programme 2	5 131 000	1 079 510	3 258 051	7 964	4 345 525		1 009 699
Nuclear Safety and Security     Overall Management, Coordination and     Common Activities	0	482 753	264 741	790	748 284	233 299	514 985
J. Safety of Nuclear Installations K. Radiation and Transport Safety	3 142 000 2 670 000	4 596 580 4 162 873	2 695 076 4 107 568	25 609	7 270 179 8 296 050	3 851 552	4 444 498
<ul><li>L. Management of Radioactive Waste</li><li>M. Nuclear Security</li><li>Sub-total — Major Programme 3</li></ul>	460 000 8 179 000 <b>14 451 000</b>	1 219 301 17 373 615 <b>27 835 122</b>	969 706 6 258 065 <b>14 295 156</b>	115 349		6 127 582 <b>14 443 299</b>	
4. Nuclear Verification							
Overall Management, Coordination and Common Activities     N. Safeguards	14 614 000	452 485 25 782 141	231 873 15 896 983	0 475 888	684 358 42 155 012	0 12 927 699	
O. Verification in Iraq Pursuant to UNSC Resolutions (Extrabudgetary Funding only)	11 715 000	1 597 910	112 000	157 768	1 867 678	1 600 018	267 660
Sub-total — Major Programme 4	26 329 000	27 832 536	16 240 856	633 656	44 707 048	14 527 717	30 179 331
Information Support Services     Public Information and Communication     Information and Communications	620 000 0	272 698 3 995	894 680 0		1 210 435 3 995		
Technology (ICT) R. Library and Information Support S. Conference, Translation and Publishing	0	0	0		0		
Services	000 000	070 000	004.000	40.057	4 04 4 400	704.000	F40 404
Sub-total — Major Programme 5	620 000	276 693	894 680	43 057	1 214 430	701 236	513 194
Management of Technical Cooperation for D     Overall Management, Coordination and     Common Activities	evelopment 0	0	0	0	0	0	0
T. Management of Technical Cooperation for Development Sub-total — Major Programme 6	128 000 <b>128 000</b>	296 884 <b>296 884</b>	534 670 <b>534 670</b>		831 554 <b>831 554</b>		
	120 000	230 004	334 070	U	031 334	+00 337	331 017
<ul> <li>Policy and General Management</li> <li>U. Executive Management, Policy-Making and Coordination</li> </ul>	344 000	659 502	177 242		848 186		
V. Administration and General Services W. Oversight Services and Performance Assessment	0	545 179 185 732	638 194 239 000		1 183 373 424 732		
Sub-total — Major Programme 7	344 000	1 390 413	1 054 436	11 442	2 456 291	1 235 686	1 220 605
Total Extrabudgetary Programme Fund	48 870 000	60 475 621	39 041 226	871 825	100 388 672	37 031 886	63 356 786

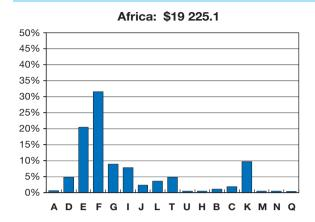
<sup>&</sup>lt;sup>a</sup> The column "Receipts" includes cash contributions received as well as budgets from FAO, UNEP and UNOPS for approved activities.

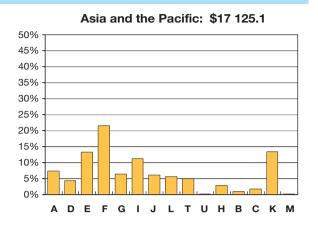
Table A3. Technical Cooperation Disbursements by Agency Programme and Region in 2005

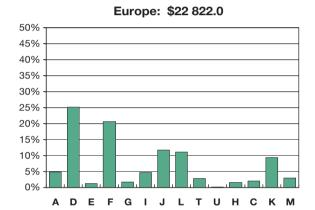
I. Summary of all Regions (in thousands of dollars)

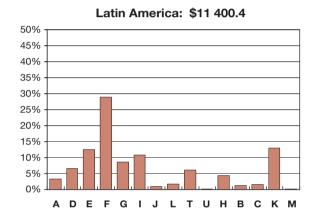
	Programme	Africa	Asia and the Pacific	Europe	Latin America	Global/ Inter-regional	Total
A	Nuclear Power	110.6	1 252.3	1 111.0	370.0	124.7	2 968.6
В	Nuclear Fuel Cycle and Materials Technologies	225.0	148.1	14.3	151.2	0.0	538.7
С	Capacity Building and Nuclear Knowledge Maintenance for Sustainable Energy Development	354.5	283.1	458.6	174.8	101.7	1 372.9
D	Nuclear Science	938.5	761.7	5 739.6	756.8	15.0	8 211.6
Ε	Food and Agriculture	3 928.1	2 262.5	300.2	1 429.1	265.0	8 184.9
F	Human Health	6 076.0	3 679.4	4 710.9	3 301.3	107.1	17 874.6
G	Water Resources	1 726.6	1 091.1	382.1	977.5	16.2	4 193.5
Н	Protection of the Marine and Terrestrial Environment	93.0	485.4	352.0	500.3	9.3	1 440.1
I	Physical and Chemical Applications	1 516.5	1 929.1	1 070.2	1 233.1	73.9	5 822.7
J	Safety of Nuclear Installations	453.4	1 048.3	2 688.0	99.5	35.5	4 324.6
K	Radiation and Transport Safety	1 850.0	2 302.5	2 122.0	1 474.3	688.8	8 437.7
L	Management of Radioactive Waste	683.3	963.2	2 537.5	195.7	480.8	4 860.6
M	Nuclear Security	88.6	20.8	676.9	11.8	114.1	912.1
N	Safeguards	94.0	0.2	2.4	6.2	0.0	102.7
Р	Public Information and Communication	6.3	0.0	0.0	6.2	0.0	12.5
Q	Information and Communication Technology (ICT)	57.9	2.2	0.0	0.0	0.0	60.1
T	Management of Technical Cooperation for Development	919.3	867.9	626.9	699.8	952.3	4 066.2
U	Executive Management, Policy- Making and Coordination	103.5	27.2	29.4	12.7	0.0	172.9
Tota	al	19 225.1	17 125.1	22 822.0	11 400.4	2 984.4	73 557.0

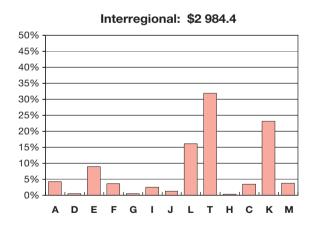
## II. Distribution by Region (in thousands of dollars)











Note: Letters denote Agency programmes (see part I of Table A3).

Table A4. Status with Regard to the Conclusion of Safeguards Agreements, Additional Protocols  $^a$ ,  $^b$  and Small Quantities Protocols  $^c$  (as of 31 December 2005)

State	SQP c	Status of safeguards agreement(s)	INFCIRC	Status of additional protocol
Afghanistan	Х	In force: 20 February 1978	257	In force: 19 July 2005
Albania <sup>d</sup>		In force: 28 November 2002	359/Mod.1	Signed: 2 December 2004
Algeria		In force: 7 January 1997	531	Approved: 14 September 2004
Andorra	Χ	Signed: 9 January 2001		Signed: 9 January 2001
Angola		,		,
Antigua and Barbuda <sup>e</sup>	Χ	In force: 9 September 1996	528	
Argentina <sup>f</sup>		In force: 4 March 1994	435/Mod.1	
Armenia		In force: 5 May 1994	455	In force: 28 June 2004
Australia		In force: 10 July 1974	217	In force: 12 December 1997
Austriag		Accession: 31 July 1996	193	In force: 30 April 2004
Azerbaijan	Χ	In force: 29 April 1999	580	In force: 29 November 2000
Bahamas <sup>e</sup>	Χ	In force: 12 September 1997	544	
Bahrain				
Bangladesh		In force: 11 June 1982	301	In force: 30 March 2001
Barbados <sup>e</sup>	Χ	In force: 14 August 1996	527	
Belarus		In force: 2 August 1995	495	Signed: 15 November 2005
Belgium		In force: 21 February 1977	193	In force: 30 April 2004
Belize <sup>e</sup>	Χ	In force: 21 January 1997	532	
Benin	X	Signed: 7 June 2005	302	Signed: 7 June 2005
Bhutan	X	In force: 24 October 1989	371	0.6.1041 1 54110 2000
Bolivia <sup>e</sup>	Х	In force: 6 February 1995	465	
Bosnia and Herzegovina <sup>h</sup>	,,	In force: 28 December 1973	204	
Botswana		Approved: 20 September 2005	201	Approved: 20 September 2005
Brazil <sup>i</sup>		In force: 4 March 1994	435	Approved to coptomic to to
Brunei Darussalam	Х	In force: 4 November 1987	365	
Bulgaria	,	In force: 29 February 1972	178	In force: 10 October 2000
Burkina Faso	Χ	In force: 17 April 2003	618	In force: 17 April 2003
Burundi	,		010	
Cambodia	Х	In force: 17 December 1999	586	
Cameroon	X	In force: 17 December 2004	000	Signed: 16 December 2004
Canada		In force: 21 February 1972	164	In force: 8 September 2000
Cape Verde		Signed: 28 June 2005	101	Signed: 28 June 2005
Central African Republic		orginal Lo Juno Loco		orginour 20 Juno 2000
Chad				
Chile <sup>j</sup>		In force: 5 April 1995	476	In force: 3 November 2003
China		In force: 18 September 1989	369*	In force: 28 March 2002
Colombia <sup>j</sup>		In force: 22 December 1982	306	Signed: 11 May 2005
Comoros	Χ	Signed: 13 December 2005	300	Signed: 13 December 2005
Congo, Republic of the	Λ	oigned. 10 December 2000		oigned. 15 December 2005
Costa Rica <sup>e</sup>	Х	In force: 22 November 1979	278	Signed: 12 December 2001
Côte d'Ivoire	Λ	In force: 8 September 1983	309	Signed. 12 December 2001
Croatia	χ	In force: 19 January 1995	463	In force: 6 July 2000
Cuba	Λ	In force 3 June 2004	Pending	In force: 3 June 2004
Cyprus	χ	In force: 26 January 1973	189	In force: 19 February 2003
Czech Republic <sup>k</sup>	Λ	In force: 11 September 1997	541	In force: 1 July 2002
Democratic People's Republic of Korea		In force: 10 April 1992	403	iii loice. 1 July 2002
Democratic Republic of the Congo		In force: 9 November 1972	183	In force: 9 April 2003
Denmark <sup>l</sup>		In force: 21 February 1977	193	In force 30 April 2004
Djibouti		,		
•		In force: 3 May 1996	513	

State	SQP <sup>c</sup>	Status of safeguards agreement(s)	INFCIRC	Status of additional protocol
Dominican Republic <sup>e</sup>	Х	In force: 11 October 1973	201	
Ecuador <sup>e</sup>	Χ	In force: 10 March 1975	231	In force: 24 October 2001
Egypt		In force: 30 June 1982	302	
El Salvador <sup>e</sup>	Χ	In force: 22 April 1975	232	In force: 24 May 2004
Equatorial Guinea	Χ	Approved: 13 June 1986		
Eritrea				
Estonia <sup>n</sup>		Accession: 1 December 2005	547	Accession: 1 December 2005
Ethiopia	Χ	In force: 2 December 1977	261	
Fiji	Х	In force: 22 March 1973	192	Approved: 16 June 2005
Finland <sup>o</sup>		Accession: 1 October 1995	193	In force: 30 April 2004
France		In force: 12 September 1981	290*	In force: 30 April 2004
		Signed: 26 September 2000 <sup>p</sup>		
Gabon	Χ	Signed: 3 December 1979		Signed: 8 June 2005
Gambia	Χ	In force: 8 August 1978	277	
Georgia		In force: 3 June 2003	617	In force: 3 June 2003
Germany <sup>q</sup>		In force: 21 February 1977	193	In force: 30 April 2004
Ghana		In force: 17 February 1975	226	In force: 11 June 2004
Greecer		Accession: 17 December 1981	193	In force: 30 April 2004
Grenada <sup>e</sup>	Χ	In force: 23 July 1996	525	111 101001 00 Npm 200 1
Guatemalae	X	In force: 1 February 1982	299	Signed: 14 December 2001
Guinea	Λ	11 10100. 1 1 001ddily 1002	200	orginal in poddinion 2001
Guinea-Bissau				
Guyana <sup>e</sup>	Х	In force: 23 May 1997	543	
Haiti <sup>e</sup>	X	Signed: 6 January 1975	343	Signed: 10 July 2002
Holy See	X	In force: 1 August 1972	187	In force: 24 September 1998
Honduras <sup>e</sup>	X	In force: 18 April 1975	235	Signed: 7 July 2005
	٨	In force: 30 March 1972	174	In force: 4 April 2000
Hungary Iceland	Х	In force: 16 October 1974	215	In force: 12 September 2003
India	۸	In force: 30 September 1971	211	iii ioice. 12 September 2005
Illula		In force: 17 November 1977	260	
		In force: 27 September 1988	360	
		In force: 11 October 1989	374	
		In force: 1 March 1994	433	
Indonesia		In force: 14 July 1980	283	In force: 29 September 1999
Iran, Islamic Republic of		In force: 15 May 1974	214	Signed: 18 December 2003
Iraq		In force: 29 February 1972	172	
Ireland		In force: 21 February 1977	193	In force: 30 April 2004
Israel		In force: 4 April 1975	249/Add.1	<u>'</u>
Italy		In force: 21 February 1977	193	In force: 30 April 2004
Jamaica <sup>e</sup>		In force: 6 November 1978	265	In force: 19 March 2003
Japan		In force: 2 December 1977	255	In force: 16 December 1999
Jordan	Χ	In force: 21 February 1978	258	In force: 28 July 1998
Kazakhstan		In force: 11 August 1995	504	Signed: 6 February 2004
Kenya				
Kiribati	Х	In force: 19 December 1990	390	Signed: 9 November 2004
Korea, Republic of	Λ.	In force: 14 November 1975	236	In force: 19 February 2004
Kuwait	Χ	In force: 7 March 2002	607	In force: 2 June 2003
Kyrgyzstan	X	In force: 3 February 2004	001	5.55. 2 34110 2000
Lao Peoples Democratic Republic	X	In force: 5 April 2001	599	
Latvia	٨	In force: 21 December 1993	434	In force: 12 July 2001
Lebanon	Х	In force: 5 March 1973	191	111 10100. 12 July 2001
Lesotho	Х	In force: 12 June 1973	191	
Liberia	٨	III IOICE. 12 JUINE 13/3	199	
		In force: 9 July 1000	282	Signade 10 March 2004
Libyan Arab Jamahiriya		In force: 8 July 1980	202	Signed: 10 March 2004

State	SQP <sup>c</sup>	Status of safeguards agreement(s)	INFCIRC	Status of additional protocol
Liechtenstein		In force: 4 October 1979	275	Approved: 16 June 2005
Lithuania		In force: 15 October 1992	413	In force: 5 July 2000
Luxembourg		In force: 21 February 1977	193	In force: 30 April 2004
Madagascar	Χ	In force: 14 June 1973	200	In force: 18 September 2003
Malawi	Χ	In force: 3 August 1992	409	•
Malaysia		In force: 29 February 1972	182	Signed: 22 November 2005
Maldives	Χ	In force: 2 October 1977	253	· ·
Mali	Χ	In force: 12 September 2002	615	In force: 12 September 2002
Malta	Х	In force: 13 November 1990	387	In force: 12 July 2005
Marshall Islands		In force: 3 May 2005		In force: 3 May 2005
Mauritania	Χ	Signed: 2 June 2003		Signed: 2 June 2003
Mauritius	X	In force: 31 January 1973	190	Signed: 9 December 2004
Mexicos	Λ	In force: 14 September 1973	197	Signed: 29 March 2004
Micronesia, Federated States of		iii loice. 14 deptember 1970	151	oignou. 20 maion 2004
Monaco	Х	In force: 13 June 1996	524	In force: 30 September 1999
Mongolia	X	In force: 5 September 1972	188	In force: 12 May 2003
Morocco	X	In force: 18 February 1975	228	Signed: 22 September 2004
	٨	iii loice. 16 rebidaly 1975	220	Signed. 22 September 2004
Mozambique Myonmor	v	In force, 20 April 100E	477	
Myanmar	X	In force: 20 April 1995	477	Cignode OO Moreh 2000
Namibia	X	In force: 15 April 1998	551	Signed: 22 March 2000
Nauru	Х	In force: 13 April 1984	317	
Nepal	Χ	In force: 22 June 1972	186	
Netherlands		In force: 5 June 1975	229	1 1 00 1 11 000 1
	.,	In force: 21 February 1977	193	In force: 30 April 2004
New Zealand	Х	In force: 29 February 1972	185	In force: 24 September 1998
Nicaragua <sup>e</sup>	Х	In force: 29 December 1976	246	In force: 18 February 2005
Niger		In force: 16 February 2005		Signed: 11 June 2004
Nigeria		In force: 29 February 1988	358	Signed: 20 September 2001
Norway		In force: 1 March 1972	177	In force: 16 May 2000
Oman	Χ	Signed:28 June 2001		
Pakistan		In force: 5 March 1962	34	
		In force: 17 June 1968	116	
		In force: 17 October 1969	135	
		In force: 18 March 1976	239	
		In force: 2 March 1977	248	
		In force: 10 September 1991	393	
Palau		In force: 24 February 1993 In force: 13 May 2005	418	In force: 13 May 2005
Panama <sup>j</sup>	Х	In force: 23 March 1984	316	In force: 11 December 2001
		In force: 13 October 1983	310	iii loice. 11 December 2001
Papua New Guinea	X			In fareau 17 Contambar 2004
Paraguay <sup>e</sup>	Х	In force: 20 March 1979	279	In force: 17 September 2004
Peru <sup>e</sup>		In force: 1 August 1979	273	In force: 23 July 2001
Philippines		In force: 16 October 1974	216	Signed: 30 September 1997
Poland		In force: 11 October 1972	179	In force: 5 May 2000
Portugal <sup>t</sup>		Accession: 1 July 1986	193	In force: 30 April 2004
Qatar Paratis of Maldana	v	0'444444444444		
Republic of Moldova	Χ	Signed: 14 June 1996	100	1.6. 7.1.0000
Romania		In force: 27 October 1972	180	In force: 7 July 2000
Russian Federation		In force: 10 June 1985	327*	Signed: 22 March 2000
Rwanda				
St. Kitts and Nevis <sup>m</sup>	Х	In force: 7 May 1996	514	
Saint Lucia <sup>m</sup>	Х	In force: 2 February 1990	379	
			400	
St. Vincent and the Grenadines <sup>m</sup>	X	In force: 8 January 1992 In force: 22 January 1979	400 268	

State	SQP <sup>c</sup>	Status of safeguards agreement(s)	INFCIRC	Status of additional protocol
San Marino	Х	In force: 21 September 1998	575	
São Tome and Principe		·		
Saudi Arabia		Signed: 16 June 2005		
Senegal	Χ	In force: 14 January 1980	276	Approved: 1 March 2005
Serbia and Montenegro <sup>u</sup>		In force: 28 December 1973	204	Approved: 14 September 2004
Seychelles	Χ	In force: 19 July 2004	635	In force: 13 October 2004
Sierra Leone	Χ	Signed: 10 November 1977		
Singapore	Χ	In force: 18 October 1977	259	Signed: 22 September 2005
Slovakia <sup>v</sup>		Accession: 1 December 2005	173	Accession: 1 December 2005
Slovenia		In force: 1 August 1997	538	In force: 22 August 2000
Solomon Islands	Χ	In force: 17 June 1993	420	.0
Somalia				
South Africa		In force: 16 September 1991	394	In force: 13 September 2002
Spain		Accession: 5 April 1989	193	In force: 30 April 2004
Sri Lanka		In force: 6 August 1984	320	
Sudan	Χ	In force: 7 January 1977	245	
Suriname <sup>e</sup>	Х	In force: 2 February 1979	269	
Swaziland	Х	In force: 28 July 1975	227	
Sweden <sup>w</sup>		Accession: 1 June 1995	193	In force: 30 April 2004
Switzerland		In force: 6 September 1978	264	In force: 1 February 2005
Syrian Arab Republic		In force: 18 May 1992	407	10.100. 1 1 00.100.) 1000
Tajikistan	Χ	In force: 14 December 2004	Pending	In force: 14 December 2004
Thailand	Λ	In force: 16 May 1974	241	Signed: 22 September 2005
The Former Yugoslav Rep. of Macedonia	Х	In force: 16 April 2002	610	Signed: 12 July 2005
Timor-Leste				
Togo	Χ	Signed: 29 November 1990		Signed: 26 September 2003
Tonga	Х	In force: 18 November 1993	426	
Trinidad and Tobago <sup>e</sup>	X	In force: 4 November 1992	414	
Tunisia		In force: 13 March 1990	381	Signed: 24 May 2005
Turkey		In force: 1 September 1981	295	In force: 17 July 2001
Turkmenistan		Signed: 17 May 2005		Signed: 17 May 2005
Tuvalu	Х	In force: 15 March 1991	391	
Uganda	Χ	Signed: 14 June 2005		Signed: 14 June 2005
Ukraine		In force: 22 January 1998	550	Signed: 15 August 2000
United Arab Emirates	Х	In force: 6 October 2003	622	
United Kingdom		In force: 14 December 1972	175 <sup>x</sup>	
		In force: 14 August 1978	263*	In force: 30 April 2004
		Approved: 16 September 1992 <sup>p</sup>		
United Republic of Tanzania	Χ	In force: 7 February 2005		In force: 7 February 2005
United States of America		In force: 9 December 1980	288*	Signed: 12 June 1998
ΙΙ . Δ		In force: 6 April 1989 <sup>p</sup>	366	L C 00 A 11 000 A
Uruguay <sup>e</sup>		In force: 17 September 1976	157	In force: 30 April 2004
Uzbekistan		In force: 8 October 1994	508	In force: 21 December 1998
Vanuatu		In faces 44 March 4000	200	
Venezuela <sup>e</sup>		In force: 11 March 1982	300	
Viet Nam	.,	In force: 23 February 1990	376	
Yemen, Republic of	X	In force: 14 August 2002	614	
Zambia	X	In force: 22 September 1994	456	
Zimbabwe	Χ	In force: 26 June 1995	483	

**States:** States not party to the NPT whose safeguards agreements are of INFCIRC/66-type.

States: Non-nuclear-weapon States which are party to the NPT but have not brought into force a safeguards agreement pursuant to Article III of that Treaty.

- \*: Voluntary offer safeguards agreement for NPT nuclear-weapon States.
- <sup>a</sup> This annex does not aim at listing all safeguards agreements that the Agency has concluded. Not included are agreements whose application has been suspended in light of the application of safeguards pursuant to a comprehensive safeguards agreement (CSA). Unless otherwise indicated, the safeguards agreements referred to are CSAs concluded pursuant to the NPT.
- b The Agency also applies safeguards in Taiwan, China, under two agreements, INFCIRC/133 and INFCIRC/158, which came into force on 13 October 1969 and 6 December 1971, respectively.
- c States with a legal obligation to conclude a CSA, with nuclear material in quantities not exceeding the limits of paragraph 37 of INFCIRC/153 and no nuclear material in a facility, have the option to conclude a small quantities protocol (SQP), thus holding in abeyance the implementation of most of the detailed provisions set out in Part II of a CSA as long as these conditions continue to apply. This column contains countries whose SQPs have been approved by the Board of Governors and for whom, as far as the Secretariat is aware, these conditions continue to apply. "X" signifies that the modified SQP text, pursuant to the decision of the Board of Governors on 20 September 2005, has been accepted.
- d Sui generis CSA. On 28 November 2002, upon approval by the Board of Governors, an exchange of letters entered into force confirming that the safeguards agreement satisfies the requirement of Article III of the NPT.
- e Safeguards agreement refers to both the Treaty of Tlatelolco and the NPT.
- Date refers to the safeguards agreement concluded between Argentina, Brazil, ABACC and the Agency. On 18 March 1997, upon approval by the Board of Governors, an exchange of letters entered into force between Argentina and the Agency confirming that the safeguards agreement satisfies the requirements of Article 13 of the Treaty of Tlatelolco and Article III of the NPT to conclude a safeguards agreement with the Agency.
- The application of safeguards in Austria under the NPT safeguards agreement INFCIRC/156, in force since 23 July 1972, was suspended on 31 July 1996, on which date the agreement of 5 April 1973 (INFCIRC/193) between the non-nuclear weapon States of EURATOM, EURATOM and the Agency, to which Austria had acceded, entered into force for Austria.
- h The NPT safeguards agreement concluded with the Socialist Federal Republic of Yugoslavia (INFCIRC/204), which entered into force on 28 December 1973, continues to be applied in Bosnia and Herzegovina to the extent relevant to the territory of Bosnia and Herzegovina.
- Date refers to the safeguards agreement concluded between Argentina, Brazil, ABACC and the Agency. On 10 June 1997, upon approval by the Board of Governors, an exchange of letters entered into force between Brazil and the Agency confirming that the safeguards agreement satisfies the requirements of Article 13 of the Treaty of Tlatelolco. On 20 September 1999, upon approval by the Board of Governors, an exchange of letters entered into force confirming that the safeguards agreement also satisfies the requirements of Article III of the NPT.
- Date refers to a safeguards agreement pursuant to Article 13 of the Treaty of Tlatelolco. Upon approval by the Board of Governors an exchange of letters entered into force (for Chile on 9 September 1996; for Colombia on 13 June 2001; for Panama on 21 November 2003) confirming that the safeguards agreement satisfies the requirement of Article III of the NPT.
- The NPT safeguards agreement concluded with the Czechoslovak Socialist Republic (INFCIRC/173), which entered into force on 3 March 1972, continued to be applied in the Czech Republic to the extent relevant to the territory of the Czech Republic until 11 September 1997, on which date the NPT safeguards agreement concluded with the Czech Republic entered into force.
- The NPT safeguards agreement with Denmark (INFCIRC/176), in force since 1 March 1972, has been replaced by the agreement of 5 April 1973 between the non-nuclear-weapon States of EURATOM, EURATOM and the Agency (INFCIRC/193). Since 1 May 1974, that agreement also applies to the Faroe Islands. Upon Greenland's secession from EURATOM as of 31 January 1985, the agreement between the Agency and Denmark (INFCIRC/176) re-entered into force for Greenland.
- m An exchange of letters has taken place between this State and the Agency confirming that the NPT safeguards agreement satisfies the obligations of the State under Article 13 of the Treaty of Tlatelolco.
- <sup>n</sup> The application of safeguards in Estonia under the NPT safeguards agreement INFCIRC/547, in force since 24 November 1997, was suspended on 1 December 2005, on which date the agreement of 5 April 1973 (INFCIRC/193) between the non-nuclear-weapon States of EURATOM, EURATOM and the Agency, to which Estonia had acceded, entered into force for Estonia.
- <sup>o</sup> The application of safeguards in Finland under the NPT safeguards agreement INFCIRC/155, in force since 9 February 1972, was suspended on 1 October 1995, on which date the agreement of 5 April 1973 (INFCIRC/193) between the non-nuclear-weapon States of EURATOM, EURATOM and the Agency, to which Finland had acceded, entered into force for Finland.
- P The safeguards agreement referred to is pursuant to Additional Protocol I to the Treaty of Tlatelolco.
- <sup>q</sup> The NPT safeguards agreement of 7 March 1972 concluded with the German Democratic Republic (INFCIRC/181) is no longer in force with effect from 3 October 1990, on which date the German Democratic Republic acceded to the Federal Republic of Germany.

- The application of safeguards in Greece under the NPT safeguards agreement INFCIRC/166, provisionally in force since 1 March 1972, was suspended on 17 December 1981, on which date Greece acceded to the agreement of 5 April 1973 (INFCIRC/193) between the non-nuclear-weapon States of EURATOM, EURATOM and the Agency.
- The safeguards agreement referred to was concluded pursuant to both the Treaty of Tlatelolco and the NPT. The application of safeguards under an earlier safeguards agreement pursuant to the Treaty of Tlatelolco, which entered into force on 6 September 1968 (INFCIRC/118), was suspended as of 14 September 1973.
- t The application of safeguards in Portugal under the NPT safeguards agreement INFCIRC/272, in force since 14 June 1979, was suspended on 1 July 1986, on which date Portugal acceded to the agreement of 5 April 1973 (INFCIRC/193) between the non-nuclear-weapon States of EURATOM, EURATOM and the Agency.
- <sup>u</sup> The NPT safeguards agreement concluded with the Socialist Federal Republic of Yugoslavia (INFCIRC/204), which entered into force on 28 December 1973, continues to be applied in Serbia and Montenegro (formerly the Federal Republic of Yugoslavia) to the extent relevant to the territory of Serbia and Montenegro.
- The application of safeguards in Slovakia under the NPT safeguards agreement with the Czechoslovak Socialist Republic (INFCIRC 173), in force since 3 March 1972, was suspended on 1 December 2005, on which date the agreement of 5 April 1973 (INFCIRC/193) between the non-nuclear-weapon States of EURATOM, EURATOM and the Agency, to which Slovakia had acceded, entered into force for Slovakia.
- The application of safeguards in Sweden under the NPT safeguards agreement INFCIRC/234, in force since 14 April 1975, was suspended on 1 June 1995, on which date the agreement of 5 April 1973 (INFCIRC/193) between the non-nuclear-weapon States of EURATOM, EURATOM and the Agency, to which Sweden had acceded, entered into force for Sweden.
- <sup>x</sup> Date refers to the INFCIRC/66-type safeguards agreement, concluded between the United Kingdom and the Agency, which remains in force.